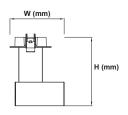
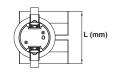
PURATI







Model	Voltage	Current	PF	Wattage	Luminous Flux	W/L (mm)	H (mm)	ta(°C)
Fusi 46 Spot Duo Semi Recessed	220-240V~	0.085A/0.065A	0.95	20W/15W	1500/1200LM(Warm White) 1500/1200LM(Neutral White) 1500/1200LM(Cool White)	105/101	133	40

Color Temperature: Warm White: 2700K-3200K Neutral White: 3800K-4200K Cool White: 6000K-6600K; WW: Warm White NW: Neutral White CW: Cool White:



RoHS C€

IP20



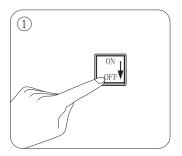
- Always follow this instruction to ensure correct and safe installation and functioning of the luminaire and keep it for future reference.
- Always isolate the power before commencing installation.
- If in doubt, consult a qualified electrician. Ensure that you always install the luminaire to the relevant regulations.

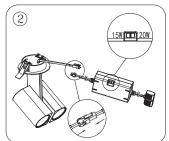
Correct Disposal of this product

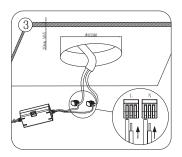


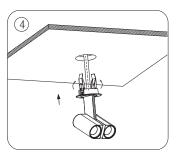
This marking indicates that this product should not be disposed with other household wastes throughout the EU. To prevent possible harm to the environment or human health from uncontrolled waste disposal, recycle it responsibly to promote the sustainable reuse of material resources. To return your used device, please use the return and collection systems or contact the retailer where the product was purchased. They can take this product for environmental safe recycling.

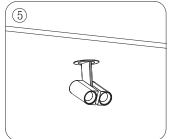
Installation instruction











Light source disassembly instruction

